The TUE30 Terra-Control ground monitoring system is designed for use when filling or discharging potentially explosive materials. The system effectively eliminates any static charges. The proper ground connection of installations reduces the risk of uncontrolled explosions or fires.

The TUE30 system monitors the connection to the bonding conductor and the contact across the ground clamps. This function controls a potential-free changeover contact, which allows to controle optical or acoustic primary detectors, locking mechanisms, pumps, slide valves etc.

The modular system of the Terra-Control TUE30 is available in the following design versions:

- TERRACOMPACT II TCO030, standard enclosure for mounting on a standard rail NS35 for installation in a control panel or control room
- TERRABOX TCB030, wall-mounted enclosure for direct installation in the hazardous zone.

TERRACOMPACT II and TERRABOX are each designed for connecting one ground clamp or a cable rewinder fitted with ground clamp.

For BIG BAG grounding, two ground clamps can be connected to the TERRABOX and to the TERRACOMPACT II.

Technical Information



Ground monitoring system Terra-Control TUE30

TI-en-4003-1605

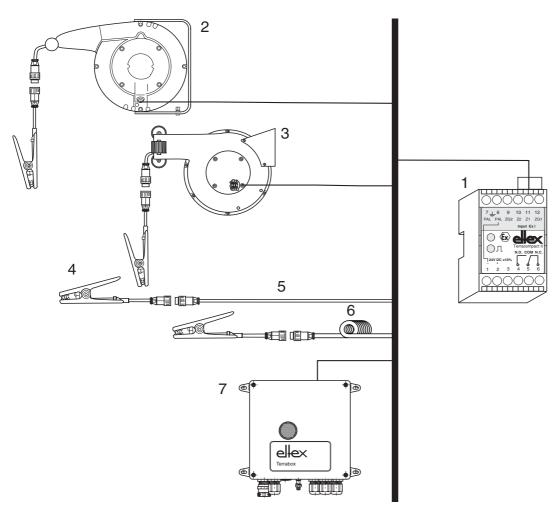






Ground monitoring system TUE30 with TERRACOMPACT II TCO030 and with TERRABOX TCB030

Hazardous area Safe area



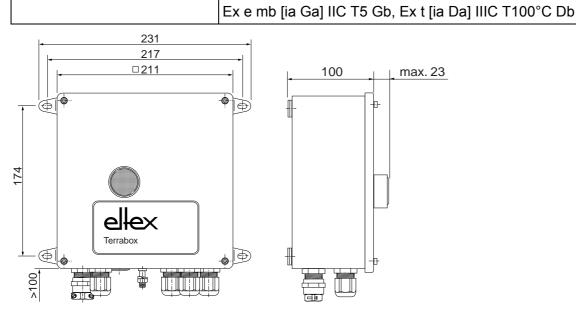
- 1 TERRACOMPACT II TCO030
- 2 Cable rewinder, aluminum, 601KR/AW
- 3 Cable rewinder, plastic, 601KR/KW
- 4 Ground clamp
- 5 Ground cable KG/BNA
- 6 Ground helix cable KG/BSA
- 7 TERRABOX TCB030

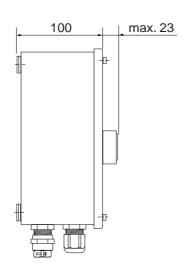


206v

Technical specifications TERRABOX TCB030

Supply voltage*	TCB030/_0: 24 (2131) V DC, 100 mA
	TCB030/_1: 115 (105125) V AC 50/60 Hz, 100 mA
	TCB030/_2: 230 (210250) V AC 50/60 Hz, 50 mA
	Maximum safety voltage U _m = 250 V
Ambient operating temperature	–20…+70°C (–4…+158°F)
Storage temperature	–20+80°C (–4+176°F)
Ambient humidity	max. 80% r.h., non-dewing; BIG BAG design: max. 70% r.h.
Enclosure material	sheet metal steel with wall bracket, enameled
Protection class	IP 64 according to EN 60529
Dimensions	211 x 211 x 123 mm (H x W x D)
Weight	approx. 5 kg
Indicator signal	2 floating changeover contacts
(Contact circuit)	Load capacity: U ≤230 V; I ≤5 A; P ≤100 VA
	Maximum safety voltage U _m = 250 V,
	Switching signaled by dual color indicator light red/green
Measurement circuit	Intrinsically safe, EN 60079-11
	Maximum voltage U ₀ : 35 V
	Maximum current I ₀ : 1.5 mA
	Maximum output P ₀ : 13 mW
	Maximum permissible connected load
	Capacity / inductance: C ₀ /L ₀ : 37nF/50mH or 45nF/2mH, linear characteristic
Operating points	Standard TCB030/S_: ON <20 kOhm, OFF <50 kOhm / ±20%
	BIG BAG TCB030/B_: ON < 50 MOhm, OFF <100 MOhm / ±20% BIG BAG TCB030/S_: ON < 50 MOhm, OFF <100 MOhm / ±20%
Americal / Identification	ATEX: PTB 00 ATEX 2174 X
Approval / Identification	$\langle \widehat{\mathbf{x}} \rangle$ II 2(1) G Ex e m [ia Ga] IIC T5 Gb
	⟨x⟩ II 2(1) D Ex t [ia Da] IIIC T100°C Db NEPSI: GYJ14.1366X
	NET 01. 0 10 14. 1000/













3 TI-en-4003-1605_TUE30

Technical specifications TERRACOMPACT II TCO030

Supply voltage* 24 (21...31) V DC

maximum voltage for safety reasons: U_m = 250 V

Power input I_R typical 80 mA

Operating ambient temperature –20...+70°C (–4...+158°F)

Ambient humidity maximum 70% r.h., non-dewing

Design Standard enclosure for installation on standard rail NS35

Protection class Enclosure IP 40; (terminals IP 10) **Dimensions** 68 x 45 x 116 mm (H x W x D)

Weight approx. 200 q

Assembly on NS35 standard rail, path height 15 mm; Assembly

outside explosion hazard area

Screw-type terminals, connecting diameter 1.5 mm² Connection

Potential-free changeover contact, Indicator signal

> Load capacity: U ≤230 V; I ≤5 A; P ≤100 VA Maximum voltage for safety reasons: U_m = 250 V

Switching action signalled via green/red LED in front plate

Measurement circuit Intrinsically safe, EN 60079-0 and EN 60079-11

> Maximum voltage U₀: 35 V Maximum current I₀: 1.5 mA Maximum power rating P₀: 13 mW Maximum permissible connected load

Capacity / inductance: C₀/L₀: 37nF/50mH oder 45nF/2mH,

linear characteristic

Operating points TCO030S: On <20 kOhm, Off >50 kOhm / ±20%

TCO030B: On <50 MOhm, Off >100 MOhm / ±20%

Identification ⟨x⟩ II (1) G [Ex ia Ga] IIC

⟨x⟩ II (1) D [Ex ia Da] IIIC

Approval PTB 99 ATEX 2188 X

The current approval with all supplements can be found on our servicesite at http://service.eltex.de.

See also Technical Information for Eltex Ground Clamps 70 / Cable Rewinders 601KR.





* Note:

The unit will be damaged if the maximum supply voltage is exceeded. The safety of the intrinsically safe measurement circuit is, however, ensured up to the maximum technical safety voltage.



Eltex-Elektrostatik-Gesellschaft mbH Blauenstraße 67-69, D-79576 Weil am Rhein

+49 (0) 76 21/79 05 - 230 Phone Fax +49 (0) 76 21/79 05 - 330 eMail static-control@eltex.com Internet

www.eltex.com